# Timor-Leste COVID-19 Survey





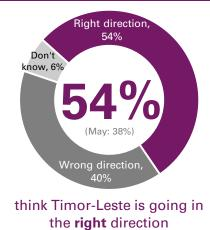


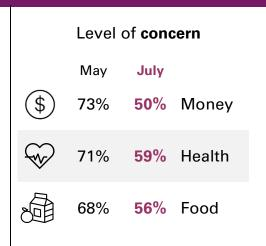
July 2020 results

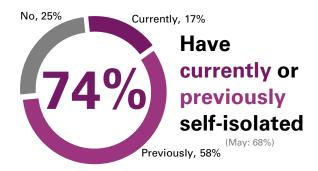


This factsheet presents the results of a **telephone survey** of 404 **Timor-Leste adults** conducted from **18-27 July 2020**. During July, there were **no active** COVID-19 cases in Timor-Leste, the state of emergency had ended, and government support payments had been distributed to most households. Results are from **July** unless otherwise specified and are compared with those from **May 2020**.









### COVID-safe behaviors declined (8% - 12%)

(% of safe behaviors practiced)



77% Face mask



**75%** Wash hands



65% Work from home



**67%** Maintain 2m distance



**64%** Avoid public areas

But if they are sick similar proportions would:



67% Stay home



66% Avoid gatherings



94% Go to hospital if have symptoms

64%

trust the government to take care of them during COVID-19

### Feeling about current government response:

12%
Insufficient

Appropriate

30%
Extreme

63% Have received Uma Kain \$100 per household payment

81% Would use to purchase food

Groups more likely to use for food:

- Age 25-34 (90%)

- Lives in Dili (88%)

- Unemployed (96%)

- Moved house when SoE declared (91%)

said market prices increased after Uma Kain Higher in Dili (45%)



86%

of children are



Want the government to end the State of Emergency



**28%** (May: 35%)

Think the Government should provide more cash to households

In the past 30 days,



2 in 3 have cut meal size or skipped a meal because there wasn't enough money for food (Worsening in Dili)

### 82% think COVID-19 has brought their community closer together

(May: 70%)

# Community relationships have become stronger July 2020 (vs May) Community 88% Provide help 69% +11% Receive help 66% +14%

# The proportion of those **negatively** impacted has decreased

July 2020		(vs May)
Job	34%	-18%
Income	34%	-16%
Physical health	20%	-17%
Mental health	20%	-17%
Feeling safe	17%	-16%

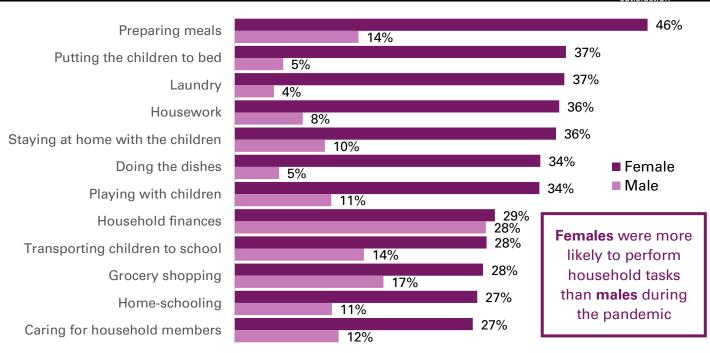
## However, paranoia has increased

		July 2020 (vs May)
$\bigotimes$	Intolerance to outsiders	79% <b>+14%</b>
	Fear of suspected COVID cases	91% <b>+13%</b>

# 81% were satisfied with division of household tasks

**36%** were **more satisfied** with task division than **before the pandemic** 

Gender was **NOT** an indicator of satisfaction or change of





Television is still **most trusted** for news about:

COVID-19 (85%) May: 80% Other news (81%) May: 75% More are watching: **GMN (81%)** May: 67%



Radio has become less trusted for news about:

COVID-19 (5%) May: 12% Other news (6%) May: 17% More are listening to: Radio Falintil (27%) May: 10%

Those in Dili (compared to outside of Dili):

- Trust television for COVID news (91% vs 83%)
- Would use a government website for government support information (18% vs 2%)
- Want more information about accessing government support (61% vs 33%)



We would like to thank the 404 respondents for their time and the 15 interviewers in Dili who conducted the July survey.



Supported by



